Vote-by-mail envelope designs for voters, elections, and the USPS

Whitney Quesenbery Maggie Ollove

Center for Civic Design @civicdesign

civicdesign.org/projects/vote-by-mail/



What if ballot envelopes had a national brand?

Instantly recognizable

Easy to return accurately

Designed for USPS automation and tracking


Flexible for envelope systems


Bilingual layouts

Option for hidden or exposed

signatures

Outgoing envelopes







A coherent design system



Outgoing (blue)



General election return (light green)



General election UOCAVA return (light brown)



Special election return (dark purple) Water District Election December 15, 2018



El Dorado County




Every envelope that holds a ballot has a color

Ballots going to voters Outgoing are **blue** c100 m50 y0 k23, r0 g91 b153

Provisional or **Election Day** Provisional Provisional c0 m30 y8 k0 Registration r249 g193 b205 c0 m11 y38 k0 r255 g226 b171







UOCAVA envelopes

Colors meet accessibility requirements with white text.




Outgoing envelopes








Room for information right on the envelope





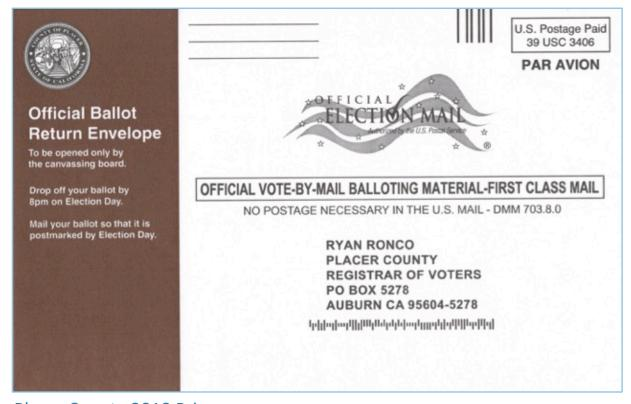


Room for translations...





Works for overseas voters



Placer County 2018 Primary

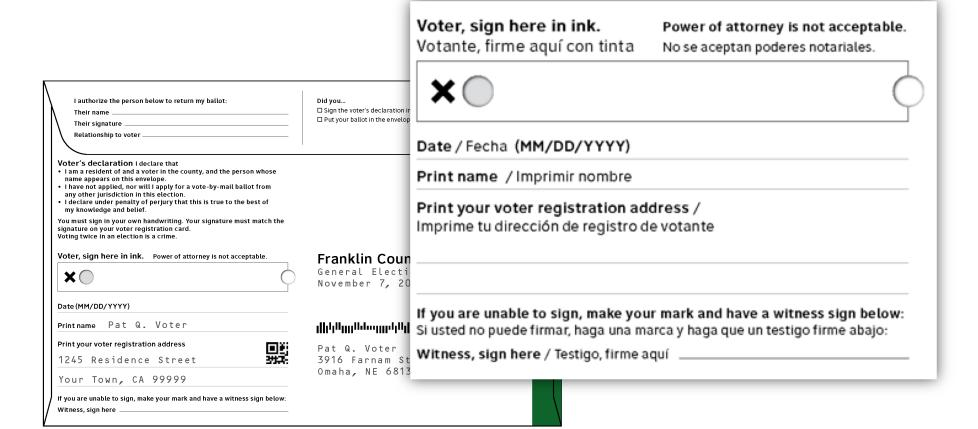


... even if you have a long voter's declaration

I authorize the person below to return my ballot: Autorizo a la persona abajo a devolver mi boleta: Their name / Su nombre Their signature / Su firma Relationship to voter / Relación con el votante	Did you □ Sign the voter's declaration in your own handwriting? □ Put your ballot in the envelope? Revise si □ ¿Firmó la declaración del votante con su propia letra? □ ¿Colocó su boleta electoral en el sobre?
Voter's declaration declare that I am a resident of and a voter in the county, and the person whose name appears on this envelope. I have not applied, nor will I apply for a vote-by-mail ballot from any other jurisdiction in this election. I declare under penalty of perjury that this is true to the best of my knowledge and belief.	Declaración del votante Yo declaro que: Soy residente y votante en el condado, y la persona cuyo nombre aparece en este sobre. No he solicitado, ni solicitaré una boleta electoral de voto por correo de ninguna otra jurisdicción en esta elección. Declaro bajo pena de perjurio que esto es verdadero a mi leal saber y entender.
You must sign in your own handwriting. Your signature must match the signature on your voter registration card. Voting twice in an election is a crime.	Debe firmar de puño y letra. Su firma debe coincidir con la firma en la tarjeta de inscripción del votante. Votar dos veces en una elección es un crimen.
Voter, sign here in ink. Votante, firme aquí con tinta Power of attorney is not acceptable. No se aceptan poderes notariales.	Franklin County General Election November 7, 2018
Date / Fecha (MM/DD/YYYY)	
Print name / Imprimir nombre	//////////////////////////////////////
Print your voter registration address / Imprime tu dirección de registro de votante	Pat Q. Voter 3916 Farnam Street Omaha, NE 68131
If you are unable to sign, make your mark and have a witness sign below: Si usted no puede firmar, haga una marca y haga que un testigo firme abajo: Witness, sign here / Testigo, firme aquí	




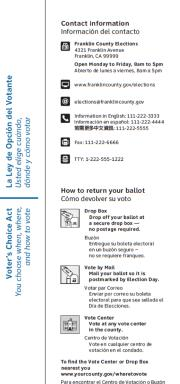
Easy signature form-blank or pre-printed






Flexible for envelope shape





www.yourcounty.gov/wheretovote






Pat Q. Voter 3916 Farnam Street Omaha, NE 68131


Your Town, CA 99999

If you are unable to sign, make your mark and have a witness sign below: Si usted no puede firmar, haga una marca y haga que un testigo firme abajo:

Witness, sign here / Testigo, firme aquí

Flexible layout for flaps, windows, cutting systems






Designed for IMb tracking

Choose one-way tracking to the voter


Adjust the layout for two-way tracking back to the office.


Outgoing envelope – address showing from inner envelope






Layout with voter signature hidden – return envelope







Round trip tracking of vote-by-mail ballots






Designed for voter information


Space on the back of the outgoing envelope for return options and elections office contact.

Sample information for an instructional insert

A hidden advantage: the whole back for information









Model inserts

How to vote

General Election

Tuesday, November 7, 2018

With the Voter's Choice Act, you choose when, where, and how to vote.



Drop Box

You can drop off your ballot at the 25 secure drop boxes located around the county - no postage required



Vote by Mail

Mail your ballot so that it is postmarked by Election Day, November 7, 2018 Put 78¢ postage on the envelope



Vote Center

You can go to any vote center in the county. 5 Vote Centers will be open for 11 days in a row and 20 will be open for 4 days before Election Day, including the weekend.

At every Vote Center you can:

- · Drop off your ballot
- Vote with an accessible voting machine
- Get help and voting materials in 2 languages
- Register to vote or update your registration

Find the Vote Center or Drop Box nearest you

Mark, seal, and sign your ballot

1. Mark your ballot

. Follow the directions on the ballot.

2. Seal your ballot

- · Check that you have the Return Envelope with your name on it.
- · Put your ballot into the envelope. Only 1 ballot in each envelope.
- · Seal the envelope.

3. Sign the envelope

- · Date and sign your name on the back of the envelope in ink.
- Print your name and voter registration address if this information is not already printed on the envelope.

If you make a mistake you can get a replacement

Call 222-555-1212 before Election Day or go to any Vote Center in the County.



Track your ballot

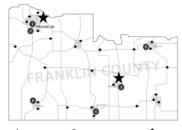
Go to yourcounty.gov/ballot-track or scan the QR code to see the status of

50 ways to return your ballot

It's your choice!

You can return your ballot at any official drop box, vote center, by mail, or at the Elections Office.

To find the Vote Center or Drop Box nearest you www.yourcounty.gov/wheretovote



Election Offices Open 8am - 5pm Monday - Friday

Vote Centers 20 vote centers are open November 4 - 7

7am - 8pm

Drop Boxes

There are 25 secure

around the county

open 24 hours a day.

and locked drop boxes

5 are open from October 28 through Election Day, November 7

Accessible voting

All Vote Centers have accessible voting machines.

Voters with a disability can also use a remote accessible system to mark an electronic vote-by-mail ballot independently at home. The ballot must be printed and returned by mail, at a drop box, or at a Vote Center.

Call 222-555-1212 for assistance or for transportation to a Vote Center during early voting.



Language support

You can get a ballot and election materials in Spanish.

El Condado de Franklin ofrece materiales de votación en español.

Información en español: 111-222-4444

Need help? Get in touch!



Your County Elections Office 78 Washington Avenue High Bridge, NJ 99999



www.yourcounty.gov/elections



elections@yourcounty.gov



111-222-3333



Fax: 111-222-6666



On the wish list: simpler, voter-centered language

I assert that I am a United States citizen and a qualified and registered elector of the city, township or village named below. I am voting as an absent voter in conformity with state election law. Unless otherwise indicated below, I personally marked the ballot enclosed in this envelope without exhibiting it to any other person. I further assert that this absent voter ballot is being returned to the clerk or an assistant of the clerk by me personally; by public postal service, express mail service, parcel post service, or other common carrier; by a member of my immediate family; or by a person residing in my household.

An absent voter who knowingly makes a false statement is guilty of a misdemeanor.

I assert that

- I am a United States citizen and a qualified and registered elector of the city, township or village named below.
- I am voting as an absent voter in conformity with state election law. Unless otherwise indicated below, I personally marked the ballot enclosed in this envelope without exhibiting it to any other person.
- I further assert that this absent voter ballot is being returned to the clerk or an assistant of the clerk by me personally; by public postal service, express mail service, parcel post service, or other common carrier; by a member of my immediate family; or by a person residing in my household.

An absent voter who knowingly makes a false statement is guilty of a misdemeanor.

I assert that

- I am a United States citizen
- · I meet all of the requirements to vote
- I am registered to vote at the address listed below
- I marked my ballot and placed it in this envelope without showing it to anyone.
- I am returning my ballot to the clerk's office by delivering it myself or a member of my immediate family or household, or sending it by public postal, express mail, or parcel post service, or other common carrier

I understand that knowingly making a false statement is a misdemeanor.

An example of simplification that maintains the *meaning* of a voter declaration.



What if everyone could vote at home?

Secure – not 'internet voting'

Works with assistive technology

Gives voters with disabilities privacy

Remote accessible vote-by-mail



disabilityrightsca.org



vsap.lavote.net/




fivecedarsgroup.com/



It can be accessible and secure

Principles for remote ballot marking systems

- 1: Trusted and transparent
- 2: Consistent with other voting options
- 3: Access for all voters
- 4: Minimizes privacy and security risks
- 5: Supports accurate and secret ballot marking
- 6: Enables easy review, printing, and packing of the ballot
- 7: Supports election administration procedures
- Principle 8: Tested for usability for all voters
- Principle 9: Robust and reliable



civicdesign.org/projects/ remote-ballot-marking/

Make it easer to be a voter

A good voting experience for everyone

Elections designed and tested with the people who will use it.

Accessibility designed into our election models




Vote-by-mail envelopes for California Layouts and design guidelines civicdesign.org/projects/vote-by-mail/



Civic icons and images

Visual resources for election materials electiontools.org/tool/civic-icons-and-images/



Field Guides to Ensuring Voter Intent

Design guidelines based on solid research and best practices civicdesign.org/fieldguides/



Thank you

Whitney Quesenbery

whitneyq@civicdesign.org

Maggie Ollove

maggie@civicdesign.org

civicdesign.org @civicdesign

