County website analysis

Ethan Newby v 07 9 January 2013

civicdesigning.org

Methodology

Counties: 147

For Middlesex County, the state site was cataloged. The data for that county were included in all analyses (except by Site Size) and are shown on a separate slide.

States: All 50 + Washington, DC

County Variables: Regions

- Pacific: Alaska, Arizona, California, Hawaii, Idaho, Nevada, Oregon, Washington
- Northwest: Colorado, Montana, Utah, Wyoming
- Southwest: Arkansas, Kansas, Louisiana, Missouri, New Mexico, Oklahoma, Texas
- Midwest: Iowa, Illinois, Indiana, Michigan, Minnesota, North Dakota, Nebraska, Ohio, South Dakota, Wisconsin

- Northeast: Connecticut, Washington DC, Delaware, Massachusetts, Maryland, Maine, New Hampshire, New Jersey, New York, Pennsylvania, Rhode Island, Utah, Vermont
- Southeast: Alabama, Florida, Georgia, Kentucky, Mississippi, North Carolina, South Carolina, Tennessee, Virginia, West Virginia

civicdesigning.org

County Variables

Population size

- Small: < 30,000
- Medium: 30,000 to 150,000
- Large: 150,000 to 750,000
- Huge: > 750,000

Diversity

- White: Majority white
- Minority: Majority minority

■ Site Size

- Extra Small: Just contact info and/or mission statement
- Small: One page, but more than Extra Small
- Medium: Set of pages within a county site
- Large: A site independent of the county site

County Breakdown

Regions

- Pacific: 18% (26)
- Northwest: 6% (9)
- Southwest: 14% (21)
- Midwest: 16% (23)
- Northeast: 23% (34)
- Southeast: 23% (34)

Diversity

- White: 75% (110)
- Minority: 25% (37)

Population Size

- Small: 20% (29)
- Medium: 23% (34)
- Large: 29% (43)
- Huge: 28% (41)
- Site Size
- Extra Small: 7% (11)
- Small: 16% (24)
- Medium: 39% (58)
- Large: 36% (53)
- NA: 1% (1)

Items by County Population Frequencies

Туре	Small	Medium	Large	Huge	Total
Link	72% (743)	77% (1752)	74% (1911)	68% (1675)	73% (6081)
Header	24% (250)	18% (417)	19% (486)	21% (511)	20% (1664)
Graphic	4% (44)	4% (87)	6% (166)	10% (250)	7% (547)
Widget	0% (2)	0% (5)	1% (17)	0% (11)	0% (35)

Minimums and Maximums

Туре	Small	Medium	Large	Huge
Link	5,74	8,340	0,109	4,98
Header	1,27	1,49	1,31	2,36
Graphic	0,14	0,14	0,18	0,22
Widget	0,1	0,2	0,2	0,2

civicdesigning.org

Items by County Region

Frequencies

Туре	Midwest	Northeast	Northwest	Pacific	Southeast	Southwest	Total
Link	71%	73%	77%	74%	74%	71%	73%
Header	21%	20%	21%	18%	19%	23%	20%
Graphic	8%	6%	2%	8%	7%	5%	7%
Widget	1%	0%	0%	0%	0%	1%	0%

Minimums and Maximums

Туре	Midwest	Northeast	Northwest	Pacific	Southeast	Southwest
Link	9,91	0,109	17,98	2,340	4,98	4,74
Header	2,33	1,36	1,21	1,49	1,27	1,23
Graphic	0,15	0,18	0,2	0,22	0,14	0,18
Widget	0,2	0,2	0,1	0,1	0,2	0,2

civicdesigning.org

Items by Site Size

Frequencies

Туре	X Small	Small	Medium	Large	Total
Link	67%	74%	75%	70%	73%
Header	28%	21%	19%	21%	20%
Graphic	5%	4%	6%	9%	7%
Widget	0%	0%	0%	0%	0%

Items by Diversity Frequencies

Туре	White	Minority	Total
Link	73%	74%	73%
Header	20%	19%	20%
Graphic	7%	7%	7%
Widget	0%	0%	0%

Minimums and Maximums

Туре	White	Minority
Link	0,340	2,98
Header	1,49	1,27
Graphic	0,22	0,14
Widget	0,2	0,2

civicdesigning.org

Items by Page Location Frequencies

Туре	Header	Left	Center	Right	Footer	Total
Link	77%	83%	62%	64%	80%	73%
Header	14%	12%	31%	23%	14%	20%
Graphic	8%	4%	7%	12%	6%	7%
Widget	1%	0%	0%	1%	0%	0%

Minimums and Maximums

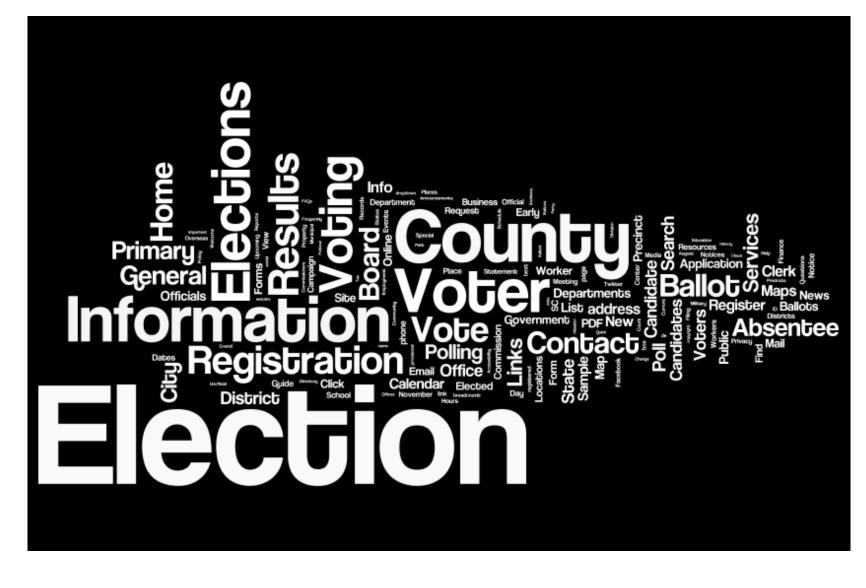
Туре	Header	Left	Center	Right	Footer
Link	0,23	0,304	0,82	0,55	0,75
Header	0,13	0,45	0,18	0,12	0,10
Graphic	0,8	0,12	0,9	0,13	0,12
Widget	0,2	0,1	0,2	0,1	0,1

civicdesigning.org

Wordle Settings

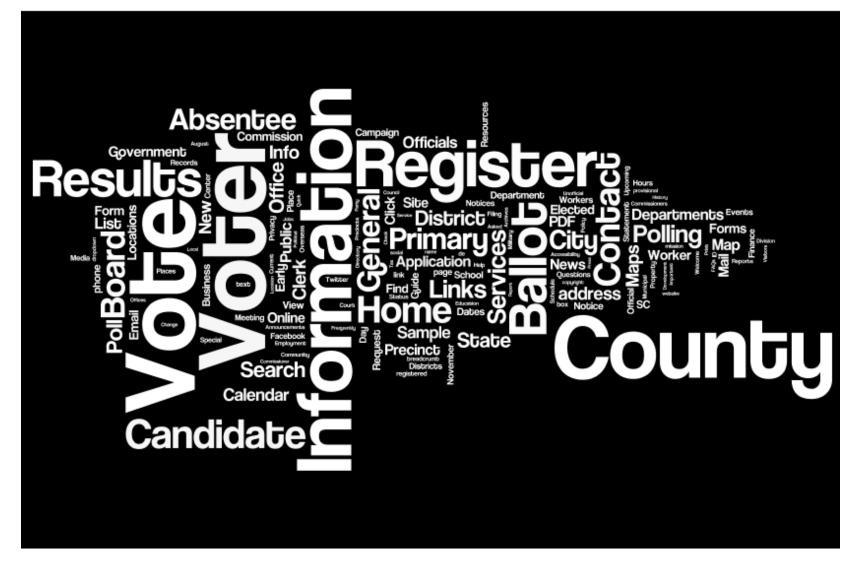
- Guess Case for Each Word
- Remove Common English Words
- Coolvetica
- Rounder Edges
- Half and Half
- White on Black
- Edits
 - I: Words combined: registration and register, voting and vote, elections and election, voters and voter, candidates and candidate, ballots and ballot
 - 2: "Election" removed also

Wordle – All Items No Editing



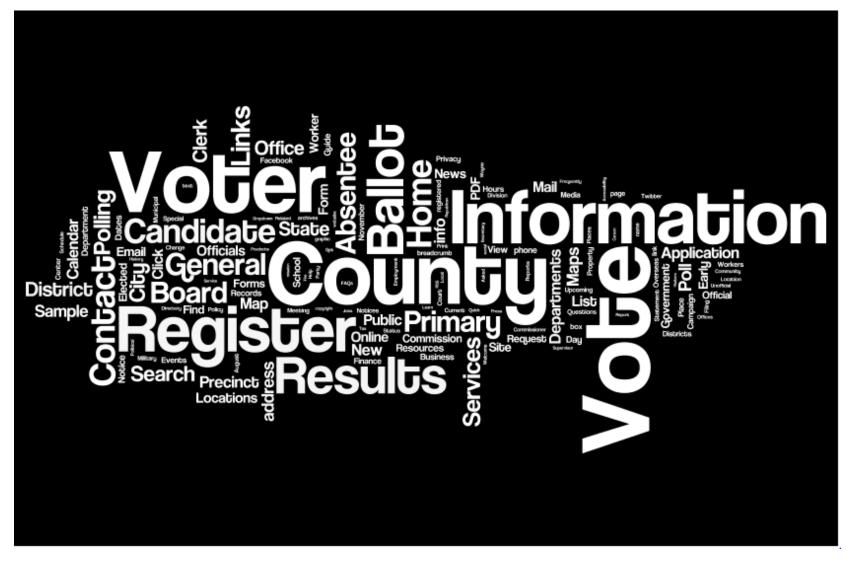
civicdesigning.org

Wordle – All Items Edit 2



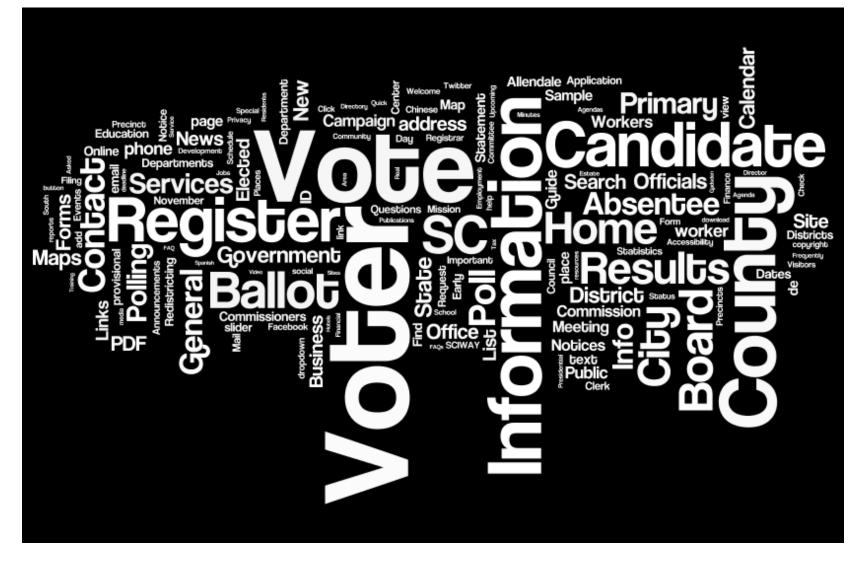
civicdesigning.org

Wordle – White Edit 2



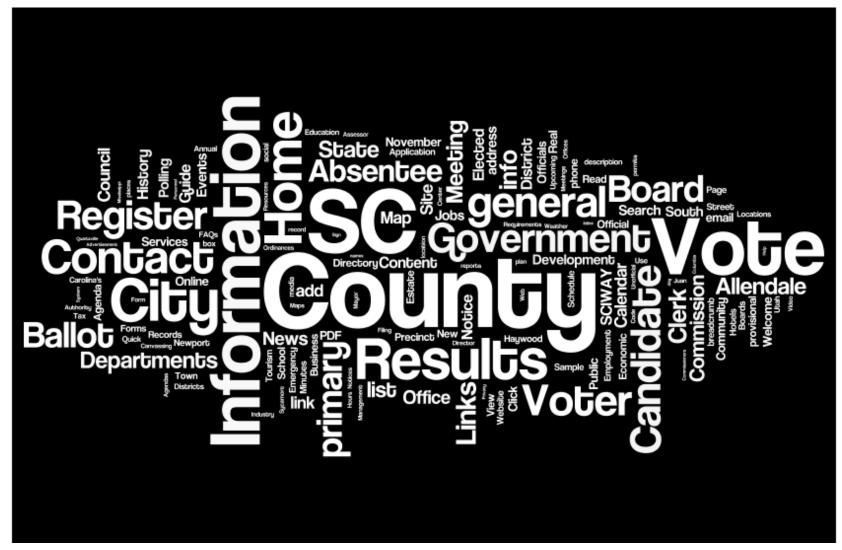
civicdesigning.org

Wordle – Minority Edit 2



civicdesigning.org

Wordle – Pop Small Edit 2



civicdesigning.org

Wordle – Pop Huge Edit 2



civicdesigning.org

"Election"

- Includes "Elections"
- Counties with it: 140 (7 counties do NOT have this word on the site as header, link or graphic)
- Average row: 14
- Times appearing: 1,236

Page Location Header: 8% Left: 23% Center: 54% Right: 10% Footer: 6% Type of Item Link: 66% Header: 28% Graphic: 6%

"Registration"

- Counties with it: 106 (72%)
- Average row: 12.3
- Times appearing: 252

Page Location Header: 8% Left: 27% Center: 44% Right: 18% Footer: 3% Type of Item Link: 74% Header: 19% Graphic: 6% Widget: 8%

"Register"

- Includes "Registers"
 Times appearing: and "Registering"
- Counties with it: 81 (55%)
- Average row: 9

139

Page Location Header: 12% Left: 23% Center: 45% Right: 14% Footer: 6% Type of Item Link: 63% Header: 17% Graphic: 20% Widget: 0%

civicdesigning.org

"Registrar"

- Counties with it: 18 (12%)
- Average row: 6

• Times appearing: 33 Page Location Header: 27% Left: 12% Center: 48% Right: 6% Footer: 6% Type of Item Link: 21% Header: 73% Graphic: 6%

"Register" or "Registrar"

- Counties with it: 89
 Times appearing: (61%)
 172
- Average row: 9

172 Page Location Header: 15% Left: 21% Center: 46% Right: 13% Footer: 6% Type of Item Link: 55% Header: 28% Graphic: 17% Widget: 0%

All Reg

- Counties with it: 125 (85%)
- Average row: 11

Times appearing: 413

Page Location Header: 10% Left: 25% Center: 45% Right: 16% Footer: 4% Type of Item Link: 66% Header: 23% Graphic: 10% Widget: 0%

"Contact"

- Includes "Contacts"
- Counties with it: 118 (80%)
- Average row: 18

• Times appearing: 204 Page Location Header: 25% Left: 27% Center: 14% Right: 7% Footer: 27% Type of Item Link: 77% Header: 20% Graphic: 3%

"Contact Us"

- Counties with it: 80 Times appearing: (54%)
- Average row: 15

113

Page Location Header: 33% Left: 22% Center: 10% Right: 5% Footer: 30% Type of Item Link: 88% Header: 11% Graphic: 2%

civicdesigning.org

"Absentee"

- Counties with it: 77 (52%)
- Average row: 14

• Times appearing: 162 Page Location Header: 1% Left: 33% Center: 55% Right: 10% Footer: 1% Type of Item Link: 80% Header: 17% Graphic: 2% Widget: 1%

civicdesigning.org

"Eligible" or "Eligibility"

- Counties with it: 5
 Times appearing: 5
 (3%)
 Page Location
- Average row: 11

Page Location Header: l eft: Center: 100% Right: Footer: Type of Item Link: 40% Header: 60% Graphic:

"Qualify" or "Qualified"

- Counties with it: 4
 Times appearing: 7
 (3%)
 Page Location
- Average row: 13

Page Location Header: Left: 29% Center: 71% Right: Footer: Type of Item Link: 71% Header: 29% Graphic:

"Ballot"

- Counties with it: 97
 Times appearing: 282
- Average row: 18

282 Page Location Header: 3% Left: 22% Center: 60% Right: 11% Footer: 4% Type of Item Link: 78% Header: 15% Graphic: 6% Widget: 1%

"Sample Ballot"

- Counties with it: 51
 Times appearing: 91
 (35%)
 Page Location
- Average row: 23

Page Location Header: 1% Left: 24% Center: 59% Right: 11% Footer: 4% Type of Item Link: 77% Header: 13% Graphic: 9% Widget: 1%

"Voter ID" or "Voter

- Counties with it: 10
 Times appearing: 16
 (7%)
 Page Location
- Average row: 15

Page Location Header: Left: 31% Center: 63% Right: 6% Footer: Type of Item Link: 69% Header: 25% Graphic: 6%

civicdesigning.org

"ID"

- Counties with it: 23 Times appearing: 52
 (16%) Page Location
- Average row: 17

Page Location Header: 8% Left: 35% Center: 38% Right: 10% Footer: 10% Type of Item Link: 71% Header: 21% Graphic: 8% Widget:

Early Voting Combo

- Vote By Mail + Early
 Voting + Convenience Voting + Vote Center
 Times appearing: 43
 Page Location Header: 2% Left: 26%
- Counties with it: 22 (15%)
- Average row: 11

Page Location Header: 2% Left: 26% Center: 63% Right: 9% Footer: Type of Item Link: 70% Header: 14% Graphic: 16%

"Mail Voting"

- Counties with it: 1
 Times appearing: 1
 (1%)
 Page Location
- Average row: 9

Page Location Header: Left: 100% Center: Right: Footer: Type of Item Link: 100% Header: Graphic: Widget:

"Mail Voting Combo"

- Vote by Mail + Absentee + Mail Voting
- Counties with it: 82 (56%)
- Average row: 14

• Times appearing: 177

Page Location Header: 2% Left: 32% Center: 55% Right: 10% Footer: 1% Type of Item Link: 78% Header: 16% Graphic: 5% Widget: 1%

"Super Mail Combo"

- Vote by Mail + Absentee + Mail
 Voting + Vote
 Combo
- Counties with it: 93 (63%)
- Average row: 14

Times appearing: 242

Page Location Header: 2% Left: 29% Center: 56% Right: 12% Footer: 1% Type of Item Link: 78% Header: 16% Graphic: 5% Widget: 0%

"Military" or "Overseas"

- Counties with it: 37
 Times appearing: 49
 (25%)
 Page Location
- Average row: 16

Page Location Header: 4% Left: 39% Center: 41% Right: 12% Footer: 4% Type of Item Link: 80% Header: 14% Graphic: 6%

"Deadline"

- Counties with it: 21
 Times appearing: 33 (14%)
 Page Location
- Average row: 16

Page Location Header: Left: 9% Center: 58% Right: 18% Footer: 15% Type of Item Link: 56% Header: 36% Graphic: 9%

"Where"

- Counties with it: 27
 Times appearing: 38 (18%)
 Page Location
- Average row: 11

Page Location Header: 5% Left: 8% Center: 68% Right: 11% Footer: 8% Type of Item Link: 58% Header: 26% Graphic: 16%

"Find"

- Counties with it: 50
 Times appearing: 74
 (34%)
 Page Location
- Average row: 12

Page Location Header: 12% Left: 15% Center: 42% Right: 26% Footer: 5% Type of Item Link: 72% Header: 11% Graphic: 18%

"FAQ"

- Counties with it: 41
 Times appearing: 49 (28%)
 Page Location
- Average row: 18

Page Location Header: 20% Left: 51% Center: 10% Right: 10% Footer: 8% Type of Item Link: 88% Header: 12% Graphic:

"How"

- Counties with it: 50
 Times appearing: 82 (34%)
 Page Location
- Average row: 14

Page Location Header: 10% Left: 24% Center: 46% Right: 17% Footer: 2% Type of Item Link: 68% Header: 22% Graphic: 10%

"Criteria"

- Counties with it: 0
 - "Criteria", capitalized or not, did not appear on any of the sites as a link, header or graphic

"Who"

- Counties with it: 8 (5%)
- Average row: 21

• Times appearing: 11 Page Location Header: Left: 36% Center: 36% Right: 27% Footer: Type of Item Link: 82% Header: 9% Graphic: 9%

"Precinct"

- Counties with it: 58
 Times appearing: (39%)
 116
- Average row: 15

116 Page Location Header: 3% Left: 31% Center: 54% Right: 9% Footer: 2%

- Type of Item
 - Link: 83%
 - Header: 12%
 - Graphic: 5%

"Polling Place"

- Counties with it: 57
 Times appearing: 86 (39%)
 Page Location
- Average row: 14

Page Location Header: 2% Left: 26% Center: 52% Right: 16% Footer: 3% Type of Item Link: 74% Header: 16% Graphic: 9%

"District"

- Includes "districts"
- Counties with it: 75 (51%)
- Average row: 18

Times appearing:
 190

Page Location Header: 3% Left: 31% Center: 38% Right: 16% Footer: 13% Type of Item Link: 76% Header: 20% Graphic: 4%

"Map"

- Counties with it: 93 Times appearing: (63%)
- Average row: 21

198

Page Location Header: 11% Left: 34% Center: 28% Right: 11% Footer: 16% Type of Item Link: 85% Header: 8% Graphic: 8%

"Application"

- Counties with it: 50
 Times appearing: 98 (34%)
 Page Location
- Average row: 18

Page Location Header: 1% Left: 22% Center: 53% Right: 19% Footer: 4% Type of Item Link: 79% Header: 15% Graphic: 5% Widget: 1%

"Español"

- Counties with it: 19
 Times appearing: 21
 (13%)
 Page Location
 - What % of counties in sample have significant number of Spanish speakers?
- Average row: 6
 - Fairly high on page = good

Page Location Header: 43% Left: 19% Center: 29% Right: 5% Footer: 5% Type of Item Link: 90% Header: Graphic: 10% Widget:

"Mission"

- Counties with it: 78
 Times appearing: (53%)
 168
- Average row: 15

168 Page Location Header: 11% Left: 28% Center: 42% Right: 10% Footer: 9% Type of Item Link: 61% Header: 36% Graphic: 3% Widget:

civicdesigning.org

"Mission Statement"

- Counties with it: 15 Times appearing: 15
 (10%) Page Location
- Average row: 16

Page Location Header: Left: 20% Center: 73% Right: Footer: 7% Type of Item Link: 13% Header: 87% Graphic: Widget:

"Mission or Mission Statement"

- Counties with it: 78
 Times appearing: (53%)
 168
- Average row: 15

168 Page Location Header: 11% Left: 28% Center: 42% Right: 10% Footer: 9% Type of Item Link: 61% Header: 36% Graphic: 3% Widget:

civicdesigning.org

"Responsible"

- Counties with it: 0
 - "Responsible", capitalized or not, did not appear on any of the sites as a link, header or graphic

"Responsibility"

- Counties with it: 0
 - "Responsibility", capitalized or not, did not appear on any of the sites as a link, header or graphic

"Representative"

- Includes "representatives"
- Counties with it: 6 (4%)
- Average row: 12
- Times appearing: 8 Page Location Header: Left: 50% Center: 50% Right: Footer: Type of Item Link: 88% Header: Graphic: 12% Widget:

"Results"

- Counties with it: 107 (73%)
- Average row: 19
- Times appearing:
 269

Page Location Header: 6% Left: 26% Center: 59% Right: 7% Footer: 3% Type of Item Link: 85% Header: 9% Graphic: 6% Widget:

What Do Counties Consider Important? What is in Row 1?

	Link	Header	Graphic	Widget
Header	1.52%	15.35%	6.91%	0.17%
Left	1.85%	6.91%	10.79%	-
Center	5.73%	9.44%	8.77%	-
Right	1.35%	9.11%	9.11%	-
Footer	2.70%	7.25%	2.70%	0.34%

What Do Counties Consider Important?

- Times in Row 1
 - Election: 130 times
 - Register: 23 times
 - Registrar: 12 times
 - Contact: 23 times
 - Absentee: 1 time
 - Early voting combo: 0 times
 - Eligible or eligibility: 0 times
 - Application: 0 times

	White	Minority	
Counties	75% (110)	25% (37)	
Avg. # Items	58	52	
Presence of "Register"	(68)	% (13)	
Presence of "Registration"	% (81)	% (25)	
Presence of "Register" or "Registrar"	% (71)	% (18)	
Presence of All "Reg" words	% (97)	% (28)	
Presence of "Absentee"	55% (60)	46% (17)	
Presence of "Contact"	81% (89)	78% (29)	
Presence of "Eligible" or "Eligibility"	4% (4)	3% (1)	
Presence of "Qualify" or "Qualified"	2% (2)	5% (2)	
Presence of "Ballot"	70% (77)	54% (20)	
Presence of "Sample Ballot"	36% (40)	30% (11)	
Presence of "Military" of "Overseas"	28% (31)	16% (6)	
Presence of "Where"	19% (21)	16% (6)	E

	White	Minority
Counties	75% (110)	25% (37)
Presence of "Voter ID" or "Voter Identification"	6% (6)	11% (4)
Presence of "ID"	% ()	% ()
Presence of "FAQ"	31% (34)	19% (7)
Presence of "Contact Us"	58% (64)	43% (16)
Presence of "Vote By Mail" or "Early Voting" or "Convenience Voting" or "Vote Center"	16% (18)	11% (4)
Presence of Mail Voting Combo	% (63)	% (19)
Presence of Super Mail Combo	% (72)	% (21)
Presence of "Precinct"	42% (46)	35% (13)
Presence of "Polling Place"	35% (39)	49% (18)
Presence of "Map"	64% (70)	62% (23)
e: j j j		

	White	Minority
Counties	75% (110)	25% (37)
Presence of "Who"	5% (6)	5% (2)
Presence of "Application"	36% (40)	27% (10)
Presence of "Deadline"	14% (15)	16% (6)
Presence of "Español"	% (14)	% (5)
Presence of "Mission"	% (51)	% (27)
Presence of "Mission Statement"	% (10)	% (5)

Percentage of Items in Locations

	White	Minority
Header	15%	15%
Left	28%	36%
Center	32%	27%
Right	12%	13%
Footer	13%	10%

Percentage of Items of Different Types

	White	Minority
Link	73%	74%
Header	20%	19%
Graphic	7%	7%
Widget	0%	0%

	Small	Medium	Large	Huge
Counties	20% (29)	23% (34)	29% (43)	28% (41)
Avg. # Items	36	67	60	60
Presence of "Register"	% (11)	% (17)	% (24)	% (29)
Presence of "Registration"	% (11)	% (25)	% (34)	% (36)
Presence of "Register" or "Registrar"	% (13)	% (20)	% (26)	% (30)
Presence of All "Reg" Words	% (20)	% (27)	% (38)	% (40)
Presence of "Absentee"	45% (13)	59% (20)	60% (26)	44% (18)
Presence of "Contact"	76% (22)	77% (26)	86% (37)	80% (33)
Presence of "Eligible" or "Eligibility"	10% (3)	0% (0)	0% (0)	5% (2)
Presence of "Qualify" or "Qualified"	3% (1)	3% (1)	2% (1)	2% (1)
Presence of "Military" of "Overseas"	3% (1)	29% (10)	37% (16)	24% (10)
261911119.019			_ ·	пантистьу

	Small	Medium	Large	Huge
Counties	20% (29)	23% (34)	29% (43)	28% (41)
Presence of "Voter ID" or "Voter Identification"	3% (1)	6% (2)	7% (3)	10% (4)
Presence of "ID"	% (2)	% (5)	% (4)	% (14)
Presence of "Where"	10% (3)	24% (8)	9% (4)	29% (12)
Presence of "Deadline"	7% (2)	9% (3)	14% (6)	24% (10)
Presence of "FAQ"	21% (6)	18% (6)	37% (16)	32% (13)
Presence of "Contact Us"	41% (12)	47% (16)	65% (28)	59% (24)
Presence of "Vote By Mail" or "Early Voting" or "Convenience Voting" or "Vote Center"	% (1)	% (10)	% (11)	% (19)
Presence of "Mail Voting"	-	-	-	% (1)
Presence of Mail Voting Combo	% (11)	% (20)	% (27)	% (24)
Presence of Super Mail Combo	% (11)	% (22)	% (29)	% (31)
de			_	

	Small	Medium	Large	Huge
Counties	20% (29)	23% (34)	29% (43)	28% (41)
Presence of "Ballot"	38% (11)	65% (22)	72% (31)	80% (33)
Presence of "Sample Ballot"	17% (5)	38% (13)	37% (16)	41% (17)
Presence of "Precinct"	21% (6)	62% (21)	37% (16)	37% (15)
Presence of "Polling Place"	17% (5)	44% (15)	40% (17)	49% (20)
Presence of "Map"	38% (11)	74% (25)	72% (31)	63% (26)
Presence of "Application"	17% (5)	50% (17)	33% (15)	32% (13)
Presence of "Who"	7% (2)	6% (2)	5% (2)	5% (2)
Presence of "Español"	-	% (1)	% (5)	% (13)
Presence of "Mission"	% (13)	% (24)	% (23)	% (18)
Presence of "Mission Statement"	-	% (4)	% (4)	% (7)

Percentage of Items in Locations

	Small	Medium	Large	Huge
Header	36%	21%	28%	19%
Left	15%	35%	28%	25%
Center	27%	15%	9%	10%
Right	6%	8%	9%	4%
Footer	15%	21%	25%	42%

Percentage of Items of Different Types

	Small	Medium	Large	Huge
Link	73%	73%	82%	78%
Header	27%	25%	16%	13%
Graphic	0%	2%	1%	8%

civicdesigning.org

	Extra Small	Small	Medium	Large
Counties	7% (11)	16% (24)	39% (58)	36% (53)
Avg. # Items	25.9	50.3	66.0	55.5
Presence of "Register"	% (1)	% (9)	% (28)	% (42)
Presence of "Registration"	-	% (14)	% (47)	% (44)
Presence of "Register" or "Registrar"	% (2)	% (12)	% (30)	% (44)
Presence of All "Reg" Words	% (2)	% (18)	% (53)	% (51)
Presence of "Absentee"	-	% (10)	% (40)	% (24)
Presence of "Contact"	% (8)	% (19)	% (50)	% (40)
Presence of "Eligible" or "Eligibility"	-	% (3)	% (1)	% (1)
Presence of "Qualify" or "Qualified"	-	% (2)	% (1)	% (1)
Presence of "Military" of "Overseas"	% (1)	% (4)	% (15)	% (16)

	Extra Small	Small	Medium	Large
Counties	7% (11)	16% (24)	39% (58)	36% (53)
Presence of "Voter ID" or "Voter Identification"	-	-	% (7)	% (3)
Presence of "ID"	-	% (1)	% (10)	% (12)
Presence of "Where"	-	% (4)	% (9)	% (13)
Presence of "Deadline"	-	% (2)	% (6)	% (13)
Presence of "FAQ"	% (1)	% (6)	% (17)	% (17)
Presence of "Contact Us"	% (4)	% (10)	% (38)	% (27)
Presence of "Vote By Mail" or "Early Voting" or "Convenience Voting" or "Vote Center"	% (1)	% (2)	% (14)	% (24)
Presence of "Mail Voting"	-	-	-	% (1)
Presence of Mail Voting Combo	-	% (10)	% (40)	% (31)
Presence of Super Mail Combo	% (1)	% (10)	% (42)	% (39)
C				

	Extra Small	Small	Medium	Large
Counties	7% (11)	16% (24)	39% (58)	36% (53)
Presence of "Ballot"	-	% (11)	% (43)	% (42)
Presence of "Sample Ballot"	-	% (2)	% (23)	% (20)
Presence of "Precinct"	% (1)	% (8)	% (29)	% (20)
Presence of "Polling Place"	-	% (7)	% (28)	% (21)
Presence of "Map"	% (5)	% (11)	% (47)	% (30)
Presence of "Application"	-	% (7)	% (25)	% (18)
Presence of "Who"	-	% (2)	% (2)	% (4)
Presence of "Español"	-	-	% (8)	% (13)
Presence of "Mission"	% (7)	% (16)	% (34)	% (24)
Presence of "Mission Statement"	-	% (2)	% (8)	% (7)

Percentage of Items in Locations

	Extra Small	Small	Medium	Large
Header	19%	16%	16%	13%
Left	39%	22%	34%	27%
Center	22%	30%	28%	35%
Right	13%	14%	11%	12%
Footer	7%	18%	11%	12%

Percentage of Items of Different Types

	Extra Small	Small	Medium	Large
Link	67%	74%	75%	70%
Header	28%	21%	19%	21%
Graphic	5%	4%	6%	9%

civicdesigning.org

Middlesex County

- Region: Northeast
- Population Size: Huge
- Site Size: NA
- Diversity: White
- Links: 54
- Headers: 10

Words included

- Election
- Absentee
- Contact Us
- Register
- Registration
- Ballot
- Military
- Overseas
- Where
- Mission